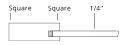
2020 Keystone Feature Doors

Feature Doors represent popular and trending door designs and finishes. All doors are 12" x 15"



FD-001 (SK-901)

Paint Grade (Superior Green) Solid White



If you're looking for most Popular, this is it! The most popular inside edge profile, outside edge profile and finish. After you show your customers all the doors in your collection, this is most likely the one they'll pick. This White Shaker trend continues to dominate, and it's an easy, "safe" pick.

BONUS: Our Solid White paint is less expensive than other paints, so it's also a bonus for tighter budgets.

PAIRS WELL WITH

- Cove 5095
- Beaded Cove 5007
- Shaker
- L-Moulding
- 6022
- 6120
- 6121



FD-002 (SK-951)

Paint Grade (Superior Green) Solid Gray



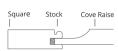
When you want more detail than the popular trends offer, this door adds an elegant detail inside the frame of the door, giving more flavor to the design. And when paired with the Solid Gray color, this makes for a richer kitchen while still allowing it to have a brighter feel.

PAIRS WELL WITH

- 6005
- 6095
- 6008
- Crown 5005
- Beaded Cove 5007



Hard Maple Cherry (stain)



FD-003 (KBD-10) With a blend of Craftsman and Farmhouse design styles, this door is consistently one of our top 10 best sellers, and the Cherry stain on Hard Maple is a winning combination. Hard Maple is our most popular species for stained finishes.

> Note: You have the option of choosing "Select White Maple," which is the same species, but is selected for more consistent color.

PAIRS WELL WITH

- 6005
- 6095
- 6096
- 6099
- Beaded Cove 5007
- Crown 5005
- Crown 5013





FD-004 (PRO-COR)

Paint Grade (Aspen core No veneer) White Dove

Taped Edge

If you want a modern look, this is it. The PRO-COR door is our third most popular style giving the Modern Kitchen trend a strong foothold among Shaker and Classic design trends. The soft feel of White Dove makes this our second most popular finish, which is a perfect blend with the soft styling of the PRO-COR Door.

PAIRS WELL WITH

- Cove 5095
- Bell Cove 5081
- L-Moulding
- Shaker 5023
- 6120
- 6022



FD-005 (PRO-COR-SE)

Cherry French Roast

Solid Edge Band	
	~

The PRO-COR-SE door gives the Modern Kitchen trend a strong foothold among Shaker and Classic design trends. This door has our Solid Edge (-SE) which is up to 2mm thick and allows us to give it a soft roundover on all sides. French Roast is one of our newest stains and pairs beautifully with the graining and color of the Cherry veneer.

PAIRS WELL WITH

- Cove 5095
- Bell Cove 5081
- L-Moulding
- Shaker 5023
- 6121
- 6022

BONUS: PRO-COR doors feature lower design and finishing costs compared to other doors, making this a great option for tighter budgets. The door is made from a combination-core material that boasts a plywood core for strength and stability and two outer plies of MDF for a smooth finishing surface.



FD-006 (LAMINATE SHAKER)

Snowcap



FD-007 (LAMINATE CONTEMPORARY)

Snowcap



This door is both "on-trend" and "on-budget" for a modern kitchen look. For customers that want an update without breaking the bank, this does the trick! And, the 7-day lead-time allows you to fit projects in where time is of the essence. Similar to the Laminate Shaker, the Laminate Contemporary door adds just enough detail for clients that want a bit more flavor. This Transitional style door is a great value with a fast lead-time





FD-008 (SRP-10) Hard Maple Graphite



This door represents a beautiful blend of two worlds: Then and Now.

Then: The SRP-10 door with a traditional framing bead, regular raise and C-2 edge embodies the classic American Frame and Panel door.

Now: The Graphite stain is a popular trend for today. Blending these two worlds makes for a beautiful kitchen with lots of detail.

BONUS: The regular raise is more popular than all our other raises combined.

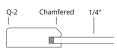
PAIRS WELL WITH

- Cove 5095
- Bell Cove 5081
- L-Moulding
- Shaker 5023
- 6120
- 6022



FD-009 (SRP-10)

Paint Grade (Superior Green) Silt



This door marries the subtlety of our chamfered framing bead and Q-2 edge with the earthy tones of our Silt paint. This door has the ability to accent a white shaker door in two-tone kitchens, or stand alone as the primary door in a unitone kitchen.

PAIRS WELL WITH

- 6005
- 6095
- Crown 5095
- Beaded Cove 5007
- Cove 5095



FD-010 (SRP-10)

Paint Grade (Superior Green) White Satin



This ageless door design that dates back hundreds of years for use in furniture and entranceway doors, has recently made its way into the kitchen. A truly timeless, elegant design that looks beautiful across all wood species and finishes. This door features our third most popular finish and a 7/16" thick Superior Green (MDF) center panel for a heavier feel and greater stability.

PAIRS WELL WITH

- Cove 5095
- Bell Cove 5081
- L-Moulding
- Shaker 5023
- 6120
- 6022

WANT TO ORDER FEATURE DOORS?

Contact Customer Service at 800-233-0289 or info@keystonewood.com.

WANT TO QUOTE A FEATURE DOOR FOR A JOB?

Just enter the Feature Door name (FD-...) into our webOE/INSTANT PRICING system and the door specs will populate automatically.



2020 Feature Door Accessories

DOOR DISPLAY

Our Door Display is dovetailed and constructed of maple. It holds five 12" x 15" doors. The display base measures 11 1/2" high in the back, 3 3/8" high in the front, 8" wide, and 13 5/8" deep. Feature Doors are sold separately.



DOOR CARRYING CASE

Our Door Carrying Case is made of durable, attractive vinyl, has two inside collapsible dividers, two programmable combination lock closures, a telescoping handle (shown not fully extended), and two wheels.

Outside Measurements Overall:

18" x 16" x 9 1/2"

Inside Measurements:

16 1/4" x 7 3/4" x 13 5/8"



